

Photovoltaic Fuses gPV Fuses

PV1500E Series



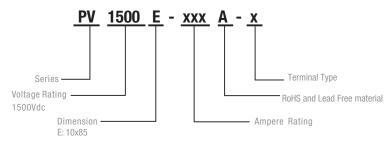
The PV1500E Series solar fuse is designed to integrate into an in-line assembly within a wire harness. The PV1500E Capable of withstanding high cycling and low level fault current conditions.

Features

- Compliance with US Requirements
- Ceramic Body construction
- RoHS compliant
- Designed to UL 248-19 Recognized
- Low watts loss



Part Numbering System



Specification

Part Number	Current Rating (A)	Voltage Rating	Interrupting Rating	Energy Integrals I2t (A2S)		Power loss
				Pre-Arcing	Total at 1500V	@1.0 In (W)
PV1500E-2A	2			3.5	10	2.6
PV1500E-4A	4			15	50	2.8
PV1500E-5A	5			22	75	3.2
PV1500E-10A	10			300	1100	4.2
PV1500E-12A	12			20	60	4.2
PV1500E-15A	15			35	95	5.0
PV1500E-20A	20			115	820	6.2
PV1500E-25A	25			175	1300	5.7
PV1500E-30A	30			241	1950	7.5

[•] DC Interrupting Rating - Measured at designated voltage, time constant < 50 microseconds.

o Typical Melting I t measured at 10In Current.

[•] Typical Voltage Drop measured at rated current after temperature has stabilized.



gPV Fuses

Photovoltaic Fuses

PV1500E Series

Package/MOQ

PV1500E-xxA: 28pcs fuses in one carton;

PV1500E-xxA-I: 40pcs fuses in one carton.

Dimension (Unit: mm)

Standard cylindrical, ordering code - PV1500E-xxA (2A~15A)

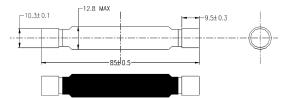


In-line crimp terminal type, ordering code - PV1500E-xxA-I(2A~15A)

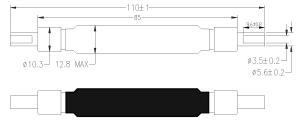


Note: for 10-12AWG (6-4mm²); Recommended Crimping Tool: T&B Sta-Kon ERG4002 or equivalent .

Standard cylindrical, ordering code - PV1500E-xxA (20A~30A)

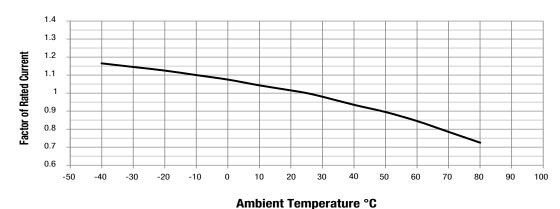


In-line crimp terminal type, ordering code - PV1500E-xxA-I(20A \sim 30A)



Note: for 10-12AWG (6-4mm²); Recommended Crimping Tool: T&B Sta-Kon ERG4002 or equivalent .

Temperature Re-Rating Curve



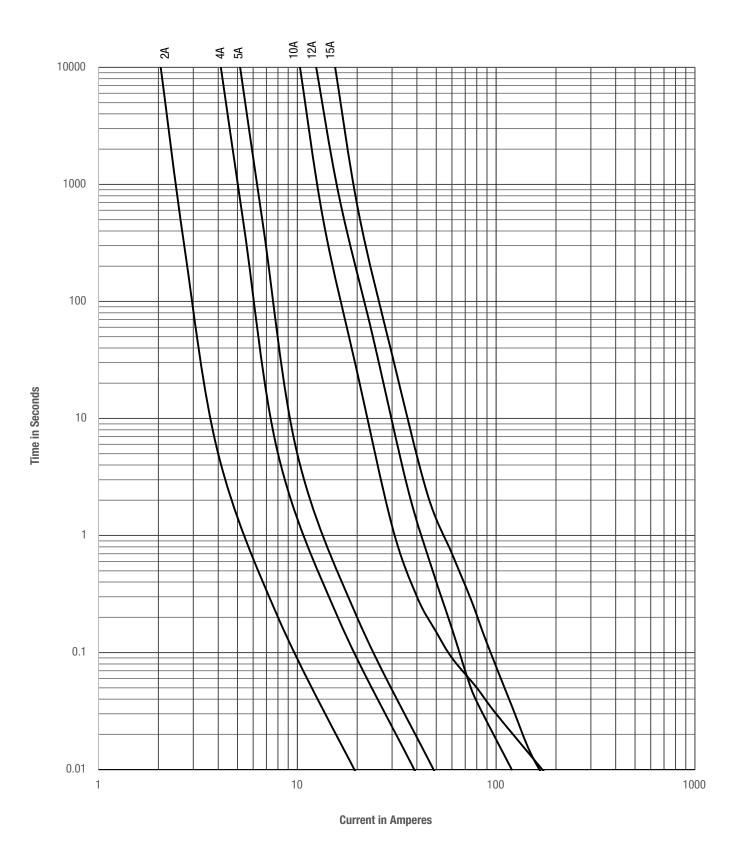


gPV Fuses

Photovoltaic Fuses

PV1500E Series

Time Current Curve





gPV Fuses

Photovoltaic Fuses

PV1500E Series

Time Current Curve

